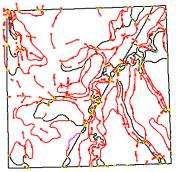
Pan by Query

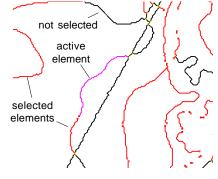
DID YOU KNOW... you can select elements by query when zoomed in and move (auto-pan) from one element to the next with a button click?

What Panning by Query Gives You

- Ability to examine and/or edit all elements that match the specified query
- Step from one guery selected element to the next
- Automatically pan the view to each selected element
- · Work at comfortable zoom level without having to zoom in/out repeatedly



apply query and zoom in

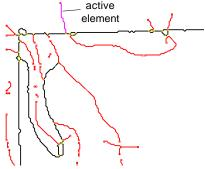


Choose your zoom level using the zoom tools and hot keys before selecting elements, then apply the query. Alternatively, apply the query, then choose Zoom to Active Element from the Tools menu.

Evaluate and edit, then click Next Selected.



Even with TNTlite-sized data, as illustrated here, you cannot make editing decisions and manipulations at Full View (above). If you are zoomed in when the query is applied, you automatically pan to the first selected (active) element.



How to Pan by Query

- Zoom in to the level you want to work at.
- Select elements by query, such as a query to select dangling lines.
- Perform your editing task if needed, such as snapping lines.
- Apply the edit to the active element.
- Click on the Next Selected icon.

PAN BY QUERY

WANT TO KNOW MORE?

See the tutorial booklet entitled:





